
International Congress and Convention Association



2015 ICCA Statistics Report Public Abstract



Join a select group of international association executives!





www.associations.iccaworld.org



The International Association Meetings Market 2015

ICCA Statistics Report - Public abstract

© June 2016. Copying this report, or any portion of it, is strictly prohibited without the prior approval of ICCA. ICCA makes every effort to ensure the accuracy of published material, but cannot be held liable for errors, misprints or out of date information in this publication. ICCA is not responsible for any conclusions drawn from this report.

For more information on ICCA please visit www.iccaworld.org

What is the ICCA Association Portal?

A unique online platform designed to assist association executives in organising quality meetings! Through the ICCA Association Portal you can:

- Connect with peers
- Update your meeting information
- Access meetings resource publications and case studies
- Access top suppliers
- Apply to attend leading meetings industry events as a "Hosted Buyer"
- Receive advice on your bid document

ICCA Business Partners:





connections mean everything





2015 Country & City rankings Contents

- 5 Introduction
- **7** ICCA: the global expert in international association meetings
- **11** The International Meetings Market
- **15** Worldwide ranking: number of meetings per country
- **19** Worldwide ranking: estimated total number of participants per country
- **21** Worldwide ranking: number of meetings per city
- **35** Worldwide ranking: estimated total number of participants per city
- **37** Europe ranking: number of meetings per country
- **38** Europe ranking: number of meetings per city
- **45** Asia Pacific & Middle East ranking: number of meetings per country
- 46 Asia Pacific & Middle East ranking: number of meetings per city
- **49** Latin & North America ranking: number of meetings per country
- **51** Latin & North America rankings: number of meetings per city
- 54 Africa ranking: number of meetings per country
- 55 Africa ranking: number of meetings per city

2015 Country & City rankings Introduction

association meetings taking place in 2015

ICCA captured a record number of 12,076 rotating international association meetings taking place in 2015; the largest number of association meetings collected in the year after the meetings took place ever, and 571 additional meetings compared to 2014.

These numbers reconfirm the consistent growth pattern in the association meetings market as identified in ICCA's 50-year report (publicly available on www.icca50.com). The ICCA Association Database now includes 20,000 regularly occurring meeting series, 220,000 meeting editions and 11,500 international associations.

City rankings: Berlin new number one

Berlin climbs 3 places and is the new number one city, at the cost of Paris, which took number one spot last year and is now second. Even though the order is quite different, the top seven is made up of the same cities as last year. Barcelona climbs 2 places and is third and Vienna drops 2 places and is now fourth. London climbs 1 place and is now number five, together with Madrid, which dropped 2 places. Singapore remains seventh. Istanbul climbs 1 place to eighth. Lisbon and Copenhagen are newcomers in the top ten, both climbing 3 places to ninth and tenth respectively.

Second tier cities are growing faster

In the city ranking, the "winners" are the cities with the smallest losses, or with a very small growth; new number one city Berlin has only 2 more meetings compared to 2014, while Paris has 28 meetings less than in 2014, Vienna has 24 and Madrid 29 less. Barcelona is 2 down and London is 5 up and Madrid is 29 down.

It's always risky to draw conclusions from a single year's data, but it appears that competition is getting tougher for the traditional market leaders, with faster growth outside the top ten positions. This might also reflect a trend we are hearing anecdotally, as many of the top destinations are starting to create their own international meetings, rather Since the total number of meetings in 2015 has increased, than simply bidding for traditional association meetings this means that the meetings are more equally spread out whenever rotation patterns allow, and these new meetings amongst destinations, and relatively smaller, second tier don't appear in our data, since they don't usually rotate destinations are becoming more and more successful at between countries. attracting association meetings.

Country rankings:

United Kingdom climbs to number 3

The top 9 countries all remain in that top echelon, with USA retaining top ranking and Germany strengthening 2nd place. United Kingdom climbs 1 place to number three at the cost of Spain which drops 1 place. France, Italy, Japan and China-P.R. retain respectively 5th - 8th place. The Netherlands climbs 1 place, now sharing 8th place with China, and Canada is the only newcomer in the top 10.

ICCA identified 94 additional international association meetings taking place in the U.S.A. in 2015, 8 additional meetings in Germany and 39 additional meetings in the United Kingdom. Spain dropped 6 and France dropped 11 meetings.


ICCA captures record number of international "In the land of the blind, the one-eyed man is king" As one of the very few reports which compares destinations' meetings-related performance on a global scale, the annual ICCA rankings are one of the most eagerly anticipated industry publications.

> Due to lack of global figures on other meeting segments, they are often mistakenly perceived as the destination rankings for the meetings industry as a whole, even though they only cover a narrow segment of the total meetings market: To be included, meetings must be organised by associations, must be held on a regular basis, have at least 50 delegates, and rotate between at least three countries.

> Whilst these ICCA rankings provide some evidence of a city or country's relative performance, it is only when all data on all the meetings taking place in a destination are considered - corporate, intergovernmental, non-rotating, etc - that a true, complete picture can be seen. ICCA always advises its members to collect their own statistics on all meetings they organise, and provide a full picture on their performance.

> In an uncertain world with ever increasing business disruption, the stability and continuing long-term growth of international association meetings are encouraging more and more suppliers and destinations to include this market segment in their mix of business. What also remains true is that these are the most complex and longlead-time meetings to win, requiring excellent research and targeting, top class bidding and presentation skills, and patience.

Martin Sirk CEO, ICCA



2015 Country & City rankings ICCA: the global expert in international association meetings

ICCA, the International Congress and Convention

regularly and attracts a minimum of 50 participants then **Association** – the global community and knowledge you can apply to join the Association Portal. hub for the international association meetings industry - was founded in 1963 at a time when the meetings To register for the ICCA Association Portal and for more industry was beginning to expand rapidly. Now, with over information on any of the above benefits please visit the 1,000 member companies and organisations in over 90 ICCA website: countries worldwide, it is the most global association within www.associations.iccaworld.org or contact Ksenija the meetings industry and one of the most prominent Polla, CMP at ksenija.p@iccaworld.org. organisations in the world of international meetings. ICCA membership comprises leading companies and organisations specialising in handling, transporting and Press: how to use this report accommodating international meetings and events. ICCA As press you are free to use the data in this report for specialises in the international association meetings sector, your articles, as long as you mention ICCA as the source offering unrivalled data, communication channels, and and www.iccaworld.org as a reference. Please note that we would appreciate it if you could send business development opportunities.

ICCA's research department collects information on international association meetings. This information is available to ICCA members only, through the ICCA Association Database online. ICCA also functions as

Should you want to receive news releases from ICCA a platform for ICCA Members to share their expertise and and/or ICCA members, please add your profile to the marketing channels on the corporate meetings market. ICCA Press Database by filling in this form. Why should your updated profile be included in the ICCA Press **ICCA Statistics Report for non-members** Database? ICCA members are the leading suppliers in the This publication is produced for associations, press, international meetings industry and ICCA contact persons students and universities, consultants, and other potential are usually the main marketing budget holders. The ICCA ICCA members. The full ICCA Statistics Report is a Press Database is used by our members both as a source member-only benefit. We have created this abstract to of potential advertising channels, and also as a press list, give non-members access to the country and city rankings which means they will be providing relevant information by number of meetings in 2015 and provide background to you. So inclusion in the listing could be highly beneficial information on ICCA, the ICCA Association Database and for you! ICCA Membership benefits.

Associations: ICCA Association Portal

ICCA has developed the ICCA Association Portal as a unique online platform for Association Executives, providing them with a safe environment where Association Executives can get in touch with peers and get advice on how to organise efficient meetings.

The Association Portal offers:

- Contact details of other Association Executives who have organised meetings in a destination you are considering for your next meeting.
- Possibility to update your meeting information we hold in our database to ensure tailored proposals from ICCA members.
- Access to advice publications, case studies on cuttingedge international association meetings, and other resources that can assist you in all areas of event management.
- Access to top suppliers from all branches of the meetings industry world-wide at your fingertips.
- Overview of upcoming meetings industry events, with possibilities to apply to attend as a "Hosted Buyer".

Advice on your bid document – whether you already have a bid document for your event or are considering compiling one, ICCA is happy to review it and make suggestions where and if needed.

If your meeting rotates at least between 3 countries, occurs

us a link to the article in which ICCA is mentioned for our PR records and share your article with the #ICCAWorld online community.

Please do not hesitate to contact Mathijs Vleeming at ICCA Head Office for more information on ICCA or the ICCA Statistics: mathijs.v@iccaworld.org.

You might be interested to know that ICCA member press not only receive this sort of info earlier and automatically, but have all kinds of other benefits, and especially the opportunity to build strong long term relationships with the ICCA members who are some of the biggest buyers of advertising space and direct mail services from media companies. If you would like to know more we would be pleased to discuss your business objectives and let you know how ICCA could help once you are on the "inside".

For more information about ICCA membership please contact Patricia Soen at ICCA Head Office: pat.s@iccaworld.org.

Students and Universities

As a student, you are free to use the data in this report for your research, as long as you mention ICCA as the source and www.iccaworld.org as a reference.

Please send us a copy of your research if you have used ICCA statistics.

2015 Country & City rankings ICCA: the global expert in international association meetings

ICCA is committed in educating young professionals in The next step is up to you! the meetings industry via the ICCA Education Fund. We If you wish to be part of this growing professional have therefore developed a special scholarship programme for ICCA member universities, giving the ICCA University members the opportunity to create new competitive then you should visit the ICCA Website: advantages over their non-ICCA-member universities.

Each of the Scholarships includes the following benefits for the students:

- Full congress attendance (including education and networking events)
- Customised briefing on how to get the best out of the Congress
- Behind the scenes briefing with ICCA Congressorganising staff
- Personalised mentoring during the Congress by industry professionals
- Opportunity to post research papers on the ICCA Congress website
- Opportunity to post CV on the ICCA Congress website
- Place CV at Student Scholarship Corner during the Congress

Check if your University is an ICCA member in the **ICCA Membership Directory Online.** If you think that ICCA would be a valuable benefit to your University please contact Patricia Soen at ICCA Head Office: pat.s@iccaworld.org.

Consultants and other potential ICCA members

All non-member organisations are free to use the data in this report, as long as you mention ICCA as the source and www.iccaworld.com as a reference. There are three options open to gain access to the complete ICCA statistics reports:

1. Join ICCA

If your company is regularly involved in studies and consultancy with regard to the international association meetings market, it will almost certainly be cost effective for you to join ICCA. The membership will enable your staff to access both the statistics reports and also to conduct tailor-made studies of our live database, as well as opening up valuable networking channels with the leaders of the international association meetings industry, who are potential future clients.

Organisations belong to ICCA:

- To win more international business
- To improve their professional standards
- To enjoy excellent industry networking
- To learn from their peer group and
- To gain credibility

body, to improve your chances of increasing your business, or learn more about the industry you are in,

www.iccaworld.org or immediately apply for information on ICCA membership from Head Office.

You will be sure to find an enthusiastic welcome and an answer to any questions you may have on ICCA, its products, services and its members.Remember that being a successful ICCA member is about involvement. The greater the part you play within the association the greater your rewards. Again ICCA staff will be pleased to show you how you can raise your profile and increase your success. For more information about ICCA membership please contact Patricia Soen at ICCA Head Office: pat.s@iccaworld.org.

2. Sub-contract work to or partner with ICCA member consultants

There are a number of specialist meetings industry consultancy companies in ICCA membership, who are frequently involved in major project research and advice. They not only have access to our data and reports, but can provide invaluable specialist knowledge on the industry and client requirements. They frequently provide services for non-specialist consultancy companies. A listing is shown below; however please note that many other ICCA member companies may get involved in occasional ad hoc consultancy work in addition to their core business.

ICCA Member Consultants/Research Companies

Please find below a listing of ICCA Consultants and Research Companies per country. For the latest full contact details of ICCA members see also the ICCA Membership Directory Online.

Australia

GainingEdge http://www.gainingedge.com

Victoria University https://www.vu.edu.au

China-P.R.

IME Consulting Co., Ltd. http://www.ime-consulting.com.cn

Germany

Hochschule Osnabrueck University of Applied Sciences http://www.wiso.hs-osnabrueck.de/ schwaegermann.html

2015 Country & City rankings ICCA: the global expert in international association meetings

Worldwide Convention Specialists GdbR http://www.worldwideconventions.com

Jochen Witt Consulting (jwc) GmbH http://www.jwc.eu.com

tmf dialogmarketing GmbH http://www.tmf-dialogue.com

Japan

Nomura Research Institute -NRI http://www.nri.co.jp/english/index.html

Puerto Rico

InterVISTAS http://www.intervistas.com

U.S.A.

Marketing Challenges International Inc. http://www.mcintl.com

Development Counsellors International http://www.aboutdci.com

International Conference Research, Inc. http://www.icr-research.com

Global Industry Development Network http://www.globalidn.com

U.K. Business tourism Consultants http://www.btconsultants.org

Leeds Beckett University http://www.leedsbeckett.ac.uk/icreth

Moulden Marketing Limited http://www.moulden-marketing.co.uk

Harry Fine Associates http://www.harryfine.com

Watterston Associates Ltd. (trading as Julie Watterston Associates) http://www.watterston.com

Kennedy Integrated Solutions Email: paul.kennedy@kennedyconsult.co.uk

The Right Solution Ltd. http://www.rightsolution.co.uk

SFA Lead Generation http://www.sarahflemingassociates.com

Mexia Communications http://www.mexiacommunications.com

3. Work with ICCA members based in the city/ country where you are conducting your research or consultancy project.

There are over 1,000 member companies and organisations in over 90 countries worldwide, representing all the leading players in the international meetings field. It is probable that one or more are already key stakeholders in the projects you are working on. If this is the case, they will be able to provide access to the reports, on either a complimentary or paid-for basis. You can search for members in the public sections of the ICCA website, www.iccaworld.org, or we can provide advice on who to contact if you give us more information on your project, client, and partners.



FOR CURIOUS PEOPLE LIKE US

Gather a big or small group together to hear the latest news. Fill the space with new ideas and celebrate successful innovations and encounters. There is a place practically made for us.

FULL-SERVICE EVENT HOUSES AT YOUR SERVICE

Finland's leading conference venues, Messukeskus Helsinki and Wanha Satama, are ideal settings for events, meetings and congresses of all sizes. You have 65 different meeting facilities, 11 halls and 22 restaurants with top of the line services to choose from. Our professional personnel guarantee your events are in good hands. Let us make an event to remember!





Contact us: tel. +358 40 450 3251, sales@messukeskus.com Get to know us: www.wanhasatama.com | www.messukeskus.com Visit us: Pikku Satamakatu 3–5, 00160 Helsinki | Messuaukio 1, 00520 Helsinki, Finland

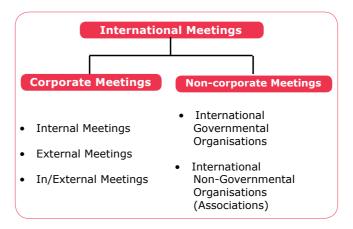


2015 Country & City rankings The International Meetings Market

Segmentation

The international meetings market can be segmented in many different ways. It can be segmented by the size of the meetings, by the kind of people who visit the meetings, by the purpose of the meetings and by many more criteria.

However, the main criterion a supplier uses to segment the market is by the initiator of the meeting. The initiator include an official bidding procedure, but have a determines what kind of meeting is organised and the "central initiator" who selects the location and venues kind of supplier services needed. When segmenting the international meetings market by initiator, two primary based on pre-determined and strict criteria. markets can be defined: Corporate Meetings and Non-It is estimated that there are approximately 24,000 corporate Meetings. The latter consists of international different association meetings organised on a regular basis. governmental organisations and international non-The ICCA Association Database has collected information governmental organisations or associations. on approximately 80% of them.



ICCA's area of expertise is in the international association meetings market, but it also assists ICCA members to share knowledge on the other segments.

Characteristics of the association market

The association market covers a wide range of meeting types and categories: medical meetings (the largest segment); scientific; other academic; trade organisations; professional bodies; social groupings. In terms of size, budget, duration and complexity there are massive variations between and also within categories. However, some similarities can be identified:

- Almost every 'specialty' has an association which holds one or more meetings.
- Most associations have meetings that are repeated at regular intervals. These can be annual, biennial etc.
- The destinations rotate. They rarely return to the same destination within a very short time-span.



- The initiative to host a meeting often comes from the local counterpart, e.g. the national association. If that body is difficult to motivate to organise the meeting, the chances are high that the meeting will be scheduled elsewhere.
- Association meetings have a very long lead-time; it is not unusual to find lead times of 5 years or more.
- It is estimated that a growing minority of about 25-30% of the decision-making processes no longer

Prague InSpires

Let the Prague Convention Bureau compose your next event in Prague!

Prague Convention Bureau

2015 Country & City rankings The International Meetings Market

International association meetings: bidding and C. Meetings not organised or sponsored by "International decision-making

An essential quide for any international association wishing to improve their bidding or decision-making methodology! The aim of this publication is to assist international and associations in improving their selection process and to become more conscious of the large number of variables At least 40 percent of the participants are from countries that have to be taken into account in order to make a other than the host country and at least 5 nationalities professional decision. are represented

This publication is available to ICCA members via the and ICCA member only section as well as to Association Executives via the ICCA Association Portal. Find out more Lasting at least 2 days, or unknown duration on: http://www.iccaworld.com/cdps/cditem. and cfm?nid=4089

Other sources of information on international meetings

All meetings counted under the heading 'B' are also The international meetings market is also analysed by counted under the heading 'C'. The reverse is, equally the UIA (Union of International Associations). However, logically, not true. the criteria of the UIA meetings differ from the criteria ICCA uses.

UIA

For the purpose of its annual statistics, "international meetings" are defined by the UIA to include either one or both of the following criteria:

A. Meetings organised or sponsored by International Organisations that are included in the UIA's Yearbook of International Organisations

and

Whilst there is a considerable overlap between the events considered by ICCA and UIA for their statistics, the most important difference from a marketing point of view is that UIA's events include those which are held in a fixed location, whereas all of ICCA's events must rotate between at least three countries. UIA category "A" also includes intergovernmental and transnational meetings (e.g. EU With at least 50 participants, or number of participants and UN institutions). unknown.

Please note that since early 2010, ICCA has a data B. Meetings not organised or sponsored by "International collaboration with UIA: 5,000 regularly occurring meetings Organisations" but nonetheless of significant international within the ICCA Association Database have been enhanced character, notably those organised by national organisations through access to supplementary UIA data. and national branches of international organisations

and

At least 40 percent of the participants are from countries other than the host country and at least 5 nationalities are represented

and

Lasting at least 3 days, or unknown duration

and

With either a concurrent exhibition or at least 300 participants



Organisations" but nonetheless of significant international character, notably those organised by national organisations and national branches of international organisations

With either a concurrent exhibition or at least 250 participants

Excluded from UIA figures are:

- Purely national meetings, as well as those of an exclusively religious, didactic, political, commercial or sporting nature
- Meetings with strictly limited participation
- Corporate and incentive meetings



A leading business services hub, offering seamless global connectivity and myriad unique leisure experiences all in one vibrant destination. Plan your next business event in YourSingapore.

YOURSINGAPORE.COM/MICE

2015 Country & City rankings **Worldwide ranking**: number of meetings per country

RANK	COUNTRY
1	U.S.A.
2	Germany
3	United Kingdom
4	Spain
5	France
6	Italy
7	Japan
8	China-P.R.
	Netherlands
10	Canada
11	Brazil
12	Portugal
13	Republic of Korea
14	Austria
15	Australia
16	Belgium
	Sweden
18	Turkey
19	Denmark
20	Switzerland
Switz	erland Convention & Incentive Bureau (SCIB)
21	Poland
22	Mexico
23	Argentina
24	Singapore
25	Czech Republic
26	Greece
27	Thailand
28	Norway
29	Finland
30	Colombia
31	India
32	Ireland
33	Chinese Taipei
34	Chile
35	Malaysia
36	Hong Kong, China-P.R.
	Hungary
38	South Africa
39	Peru

	# MEETINGS
	925
	667
	582
	572
	522
	504
	355
	333
	333
	308
	292
	278
	267
	258
	247
	216
	216
	211
	204
	194
	191
)	www.MySwitzerland.com/meetings
)	
)	www.MySwitzerland.com/meetings
)	www.MySwitzerland.com/meetings 193
)	www.MySwitzerland.com/meetings 193 184
)	www.MySwitzerland.com/meetings 193 184 181
	www.MySwitzerland.com/meetings 193 184 181 156
	www.MySwitzerland.com/meetings 193 184 181 156 154
	www.MySwitzerland.com/meetings 193 184 181 156 154 152
	www.MySwitzerland.com/meetings 193 184 181 156 154 152 151
	www.MySwitzerland.com/meetings 193 184 181 156 154 152 151 144
	www.MySwitzerland.com/meetings 193 184 181 156 154 152 151 144 141
	www.MySwitzerland.com/meetings 193 184 181 156 154 152 151 144 141 138
	www.MySwitzerland.com/meetings 193 184 181 156 154 152 151 144 141 138 132
	www.MySwitzerland.com/meetings 193 184 181 156 154 152 151 144 141 138 132 125
	www.MySwitzerland.com/meetings 193 184 181 156 154 152 151 144 141 138 132 125 124
	www.MySwitzerland.com/meetings 193 184 181 156 154 152 151 144 138 132 125 118
	www.MySwitzerland.com/meetings 193 184 181 156 154 152 151 144 141 138 132 125 118 113
	www.MySwitzerland.com/meetings 193 184 181 156 154 152 151 144 141 138 132 125 113 113 112
	www.MySwitzerland.com/meetings 193 184 181 156 154 152 151 144 141 138 132 125 118 113 112
	www.MySwitzerland.com/meetings 193 184 181 156 154 152 151 144 141 138 132 125 118 113 112

RANK	COUNTRY	# MEETINGS
40	United Arab Emirates	101
41	Croatia	96
42	Russia	83
43	Indonesia	78
44	Romania	77
45	Estonia	73
46	Slovenia	65
47	Serbia	64
48	Latvia	58
49	Philippines	57
50	Uruguay	56
51	New Zealand	50
52	Ecuador	44
53	Israel	40
54	Luxembourg	38
55	Dominican Republic	36
	Могоссо	36
	Vietnam	36
58	Panama	35
59	Lithuania	34
60	Iceland	33
61	Bulgaria	32
62	Cyprus	30
63	Costa Rica	28
	Guatemala	28
	Macao, China-P.R.	28
	Paraguay	28
67	Slovak Republic	26
68	Malta	23
69	Egypt	22
70	Puerto Rico	20
71	Kenya	19
	Qatar	19
73	Sri Lanka	18
74	Bolivia	17
	Tunisia	17
76	Cuba	16
	Tanzania	16
78	Georgia	13

2015 Country & City rankings Worldwide ranking: number of meetings per country

RANK	COUNTRY	# MEETINGS
78*	Ghana	13
	Jordan	13
	Rwanda	13
82	Bosnia-Hercegovina	12
	Ethiopia	12
84	El Salvador	11
85	Iran	10
	Nepal	10
87	Azerbaijan	9
	Cambodia	9
	Kazakhstan	9
	Nigeria	9
91	Form.Yugosl.Rep.Macedonia	8
	Mozambique	8
	Myanmar	8
	Saudi Arabia	8
95	Armenia	7
	Oman	7
	Zimbabwe	7
98	Bangladesh	6
	Jamaica	6
	Mauritius	6
	Montenegro	6
	Nicaragua	6
	Senegal	6
104	Bahamas	5
	Benin	5
	Honduras	5
	Ivory Coast	5
	Ukraine	5
	Venezuela	5
127	Bahrain	2
Bah	rain Tourism & Exhibitions Authority (BTEA)	www.btea.bh
	Others	110
	Totals	12.078

* Shared ranking from previous page

RANK	CITY	# MEETINGS
1	Berlin	195
	visitBerlin Berlin Convention Office	convention.visitBerlin.de
2	Paris	186
	Paris Convention Bureau	en.convention.parisinfo.com
3	Barcelona	180
	Barcelona Convention Bureau	www.barcelonaconventionbureau.com
4	Vienna	178
	Vienna Convention Bureau	www.vienna.convention.at
5	London	171
	London & Partners	conventionbureau.london/associations
	Madrid	171
	Madrid Convention Bureau	www.esmadrid.com/mcb/
Ma	drid Exhibition and Congress Centre - IFEMA	www.ifema.es/convencionesycongresos_06
7	Singapore	156
	Singapore Exhibition & Convention Bureau	www.yoursingapore.com/mice
8	Istanbul	148
9	Lisbon	145
Tur	ismo de Lisboa Visitors & Convention Bureau	www.visitlisboa.com/en_Lisboa-Convention
		Bureau.aspx
10	Copenhagen	138
١	Nonderful Copenhagen Convention Bureau	www.copenhagencvb.com/copenhagen- convention-bureau
11	Prague	123
12	Amsterdam	120
Ams	sterdam Conference Centre Beurs van Berlage	www.beursvanberlage.com
13	Brussels	117
	Seoul	117
		11/
15	Hong Kong	117
15 16	Hong Kong Bangkok	
		112
16	Bangkok	112 103
16 17	Bangkok Rome	112 103 99
16 17 18	Bangkok Rome Dublin	112 103 99 97
16 17 18	Bangkok Rome Dublin Beijing	112 103 99 97 95
16 17 18 19	Bangkok Rome Dublin Beijing Budapest	112 103 99 97 95 95
16 17 18 19 21	Bangkok Rome Dublin Beijing Budapest Milan	112 103 99 97 95 95 93
16 17 18 19 21 22	Bangkok Rome Dublin Beijing Budapest Milan Taipei	112 103 99 97 95 95 93 93 90 89
16 17 18 19 21 22	Bangkok Rome Dublin Beijing Budapest Milan Taipei Stockholm	112 103 99 97 95 95 93 93 90 89
16 17 18 19 21 22 23	Bangkok Rome Dublin Beijing Budapest Milan Taipei Stockholm Visit Stockholm	112 103 99 97 95 95 93 90 89 www.visitstockholm.com/meetingplanner
16 17 18 19 21 22 23	Bangkok Rome Dublin Beijing Budapest Milan Taipei Stockholm Visit Stockholm Athens	112 103 99 97 95 95 93 90 89 www.visitstockholm.com/meetingplanner 87
16 17 18 19 21 22 23 23 24	Bangkok Rome Dublin Beijing Budapest Milan Taipei Stockholm Visit Stockholm Athens Athens Convention & Visitors Bureau	112 103 99 97 95 95 93 90 89 www.visitstockholm.com/meetingplanner 87 www.athenscvb.gr
16 17 18 19 21 22 23 23 24 24 25	Bangkok Rome Dublin Beijing Budapest Milan Taipei Stockholm Visit Stockholm Athens Athens Sydney, NSW	112 103 99 97 95 95 95 93 90 89 www.visitstockholm.com/meetingplanner 87 86
16 17 18 19 21 22 23 23 24 24 25	Bangkok Rome Dublin Beijing Budapest Milan Taipei Stockholm Visit Stockholm Athens Athens Sydney, NSW Buenos Aires Lima	112 103 99 97 95 95 93 90 89 www.visitstockholm.com/meetingplanner 87 www.athenscvb.gr 86 82
16 17 18 19 21 22 23 23 24 24 25 26	Bangkok Rome Dublin Beijing Budapest Milan Taipei Stockholm Visit Stockholm Athens Athens Sydney, NSW Buenos Aires	112 103 99 97 95 95 93 90 89 www.visitstockholm.com/meetingplanner 87 www.athenscvb.gr 86 82

Meeting planners are the real stars in Berlin.

We know all there is to know about arranging meetings.

convention.visitBerlin.com

Do you need to arrange a meeting, convention or any other type of event at short notice? If so, the Berlin Convention Office is on hand 24/7 to give you all the support you need. We work closely with local partners across the city and can quickly provide you with relevant advice, help and information. With the Berlin Convention Office, you can rest assured that your event is in good hands.

convention.visitBerlin.com





TOWER ABOVE

Make your event one that stands out. With diversity, entertainment, and amenities unrivaled across the country, Toronto is Canada's Downtown. Let us help you join other Toronto success stories, including the International Society on Thrombosis and Haemostasis (ISTH) 2015 Congress, with a record attendance of 7,300 delegates!

- Toronto is home to North America's largest combined life sciences sector and is ranked as one of the top 10 bio-medical sectors in the world.¹
- Toronto has emerged as the second largest financial centre in North America and ranks as a Top 10 global financial centre.²
- 32% of the nation's technology businesses occupy Toronto, making it Canada's centre for technology research and development.¹
- Toronto has proved to be a dynamic and versatile city and has been ranked the Most Resilient City in the World.³

A.m

BUSINESS EVENTS

TORONTO

¹City of Toronto ²Toronto Financial Services Alliance ³Grosvenor Research Report 2014

ALICE AU

Director of Sales, International Congress Business Events Toronto Dir: 416-203-3819 M: 647-242-9935 E: aau@torcvb.com

BusinessEventsToronto.com

0

2015 Country & City rankings Worldwide ranking: number of meetings per city

RANK	CITY	# MEETINGS
31	Montreal, QC	76
Gre	eater Montreal Convention & Tourism Bureau	mtl.org/meetings
32	Kuala Lumpur	73
33	Helsinki	71
34	Santiago de Chile	68
35	Edinburgh	67
	Convention Edinburgh	www.conventionedinburgh.com
36	Rio de Janeiro	65
37	Mexico City	63
	Oslo	63
Visi	tOSLO - Oslo Visitors and Convention Bureau	www.visitoslo.com/meetings
	Washington, DC	63
40	Munich	62
	Warsaw	62
42	Porto	60
	Toronto, ON	60
В	usiness Events Toronto – Tourism Toronto	www.seetorontonow.com
44	Zurich	58
45	New York City, NY	57
46	Dubai	56
	Dubai Business Events	www.dubaibusinessevents.ae
47	Boston, MA	55
Ма	ssachusetts Conv. Center Authority /Boston Convention & Exhibition Center	www.SignatureBoston.com
	Shanghai	55
49	Cracow	54
	Glasgow	54
	Melbourne, VIC	54
52	Belgrade	52
	Riga	52
54	Cape Town	48
55	Bucharest	47
	Tallinn	47
57	Bogota	45
	Geneva	45
	Kyoto	45
	Rotterdam	45
	Rotterdam Partners - Convention Bureau	en.rotterdampartners.nl/conventions/
61	Florence	43
62	Chicago, IL	42
	Montevideo	42
64	Ljubljana	41
	Ljubljana Tourism / Convention Bureau	www.meetinljubljana.com
	Manila	41
	Marriott Hotel Manila	www.manilamarriott.com



MEETINGS
41
41
40
37
36
36
36
www.meet-in-nice.com
35
35
www.palacedifference.com
35
35
www.palcongres-vlc.com
34
34
34
33
32
31
31
31
30
30
30
30
expoforum-center.ru/en
29
29
29
29
28
28
28
28
28
28
28
27
27
27
27
www.dresden.de/convention

RANK	CITY	# MEETINGS
100*	Hangzhou	27
100	Sevilla	27
106	Graz	26
100	Graz Convention Bureau / Graz Tourism	www.graztourismus.at/congress
	Miami, FL	26
	Montpellier	26
109	Asuncion	25
109	Dubrovnik	25
109	Atlanta, GA	23
	Oxford	24
	San Jose	24
<u> </u>		24
115	Seattle, Wa Osaka	24
115		
117	Tartu	23
117	Torino	22
117	Yokohama	22
119	Antwerp	21
<u> </u>	Cambridge	21
	Daejeon	21
	Jerusalem	21
	Liverpool	21
	Portland, Or	21
	Punta Cana	21
126	Basel	20
	Basel Tourism & Convention Bureau	www.basel.com/meeting
	Bilbao	20
	Bologna	20
	Gdansk	20
	Nantes	20
	Naples	20
132	Aarhus	19
	Cascais	19
	Doha	19
	Frankfurt am Main	19
	Lausanne	19
	Sofia	19
	Venice	19
139	Cordoba	18
	Hanoi	18
	Leuven	18
	Lille	18

* Shared ranking from previous page

2015 Country & City rankings Worldwide ranking: number of meetings per city

RANK	СІТҮ	# MEETINGS
139*	Los Angeles, CA	18
	San Juan	18
	Sapporo	18
	Trondheim	18
	Wroclaw	18
148	Belfast	17
	Daegu	17
	Johannesburg	17
	Leipzig	17
	Limassol	17
	Malaga	17
	Malmö	17
	Marrakech	17
	Nairobi	17
148*	New Orleans, LA	17
	Ottawa, ON	17
	Perth, WA	17
	San Sebastian	17
	Utrecht	17
	Verona	17
163	Bratislava	16
	Chiang Mai	16
	Cologne	16
	Guadalajara	16
	Guangzhou	16
	Jakarta	16
	Las Vegas, NV	16
	Nanjing	16
	Québec City, QC	16
	Strasbourg	16
	Tampere	16
	Thessaloniki	16
175	Brno	15
	Duesseldorf	15
	Guatemala City	15
	Gwangju	15
	Maastricht	15
	Mendoza	15
	Philadelphia, Pa	15
182	Aachen	14
	Colombo	14

* Shared ranking from previous page

RANK	CITY	# MEETINGS
182*	Groningen	14
	Hannover	14
	Havana	14
	Mumbai	14
	Nagoya	14
	Porto Alegre,Rs	14
	Turku	14
191	Antigua	13
	Bangalore	13
	Bristol	13
	Cairns, QLD	13
	Cairo	13
191*	Chengdu	13
	Durban	13
	Heidelberg	13
	Izmir	13
	Kigali	13
	Kobe	13
	Odense	13
	Inspiring Denmark	www.inspiringdenmark.com
	Okinawa	13
	Santo Domingo	13
	Tel Aviv	13
	Vina del Mar	13
207	Canberra, ACT	12
	Denver, CO	12
		12
	Eindhoven	12
	Eindhoven Espoo	
		12
	Espoo	12 12
	Espoo Gold Coast, Qld. Grenoble Honolulu, HI	12 12 12 12 12 12 12
	Espoo Gold Coast, Qld. Grenoble Honolulu, HI Hyderabad	12 12 12 12 12
	Espoo Gold Coast, Qld. Grenoble Honolulu, HI Hyderabad Innsbruck	12 12 12 12 12 12 12 12 12 12
	Espoo Gold Coast, Qld. Grenoble Honolulu, HI Hyderabad Innsbruck Kaohsiung	12 12 12 12 12 12 12 12
	Espoo Gold Coast, Qld. Grenoble Honolulu, HI Hyderabad Innsbruck Kaohsiung Karlsruhe	12 12 12 12 12 12 12 12 12 12 12 12 12
	Espoo Gold Coast, Qld. Grenoble Honolulu, HI Hyderabad Innsbruck Kaohsiung	12 12 12 12 12 12 12 12 12 12 12 12
	Espoo Gold Coast, Qld. Grenoble Honolulu, HI Hyderabad Innsbruck Kaohsiung Karlsruhe Leiden Lund	12 12 12 12 12 12 12 12 12 12 12 12 12
	Espoo Gold Coast, Qld. Grenoble Honolulu, HI Hyderabad Innsbruck Kaohsiung Karlsruhe Leiden	12 12
	Espoo Gold Coast, Qld. Grenoble Honolulu, HI Hyderabad Innsbruck Kaohsiung Karlsruhe Leiden Lund Messina Penang Island	12 12
222	Espoo Gold Coast, Qld. Grenoble Honolulu, HI Hyderabad Innsbruck Kaohsiung Karlsruhe Leiden Lund Messina	12 12

* Shared ranking from previous page

2015 Country & City rankings Worldwide ranking: number of meetings per city

RANK	CITY	# MEETINGS
222*	Potsdam	11
	Poznan	11
	San Salvador	11
	Tbilisi	11
	Trento	11
	Xi'an (Sian)	11
230	Aalborg	10
	Accra	10
	Addis Ababa	10
	United Nations Economic Commission for Africa - (UNECA)	www.uneca.org/ecacc
	Arequipa	10
	Austin, TX	10
230*	Banff, AB	10
	Belo Horizonte	10
	Berne	10
	Bonn	10
	Boulder, CO	10
	Cluj-Napoca	10
	Florianopolis,Sc	10
	Ho Chi Minh City	10
	Kuching	10
	Linz	10
	Pattaya	10
	Pittsburgh, Pa	10
	Recife, Pe	10
	Sheffield	10
	Shenzhen	10
	Split	10
	Valletta	10
	Valparaiso	10
	York	10
254	Adelaide, SA	9
	Ankara	9
	Birmingham	9
	Bolzano	9
	Brugge	9
	Cebu City	9
	Genova	9
	Granada	9

* Shared ranking from previous page

RANK	CITY	# MEETINGS
254*	Houston, TX	9
	Kathmandu	9
	La Plata	9
	Merida	9
	Munster	9
	Punta del Este	9
	Salta	9
	Salvador (Bahia)	9
	Salzburg	9
	Sendai	9
	Tshwane, Pretoria	9
	Tsukuba	9
	Tuebingen	9
	Wuhan	9
276	Ann Arbor, MI	8
	Baku	8
	Baltimore, MD	8
	Cardiff	8
	Dar-Es-Salaam	8
	Goa	8
	Helsingor	8
	Lecce	8
	Maputo	8
	Mar del Plata	8
	Minneapolis, MN	8
	Monterrey	8
	Nara	8
	Nottingham	8
	Orlando, Fl	8
	Oulu	8
	Phoenix, Az	8
	Pisa	8
	Puerto Iguazu	8
	Rabat	8
	Santiago de Compostela	8
	Sarajevo	8
	Tunis	8
	Xiamen, Fj	8
	Yogyakarta	8

* Shared ranking from previous page

2015 Country & City rankings Worldwide ranking: number of meetings per city

RANK	CITY	# MEETINGS
301	Aberdeen	7
	Al Ain	7
	Aveiro	7
	Bochum	7
	Bremen	7
	Cagliari	7
	Cali	7
	Catania, Sicily	7
	Chiba	7
	Curitiba,Pr	7
	Dallas, Tx	7
	Darmstadt	7
301*	Galway	7
	Hsinchu	7
	Limerick	7
	Lugano,Ti	7
	Muscat	7
	Novi Sad	7
	Nuremberg	7
	Opatija	7
	Padova	7
	Portsmouth	7
	Puebla	7
	Rennes	7
	Rosario	7
	Santa Cruz	7
	St. Julians	7
	St. Louis, Mo	7
	Stavanger	7
	Stuttgart	7
	Suzhou	7
	Tainan	7
	Tromso	7
	Yerevan	7
335	Almaty	6
	Amman	6
	Bamberg	6
	Berkeley, CA	6
	Chennai	6

	CITY	# MEETINGS
335*	Cincinnati, Oh	6
	Cork	6
	Dakar	6
	Dhaka	6
	Fort Worth,Tx	6
	Gijon	6
	Guayaquil	6
	Hammamet	6
	Kanazawa	6
	Kiel	6
	Kota Kinabalu, Sabah	6
	Kunming, YN	6
	Lake Como	6
	Leeds	6
	Lucerne	6
	Madison, Wi	6
	Managua	6
	Metz	6
	Nashville, Tn	6
	NewcastleGateshead	6
	Nijmegen	6
	Puerto Vallarta,Jl	6
	Puerto Varas	6
	Siena	6
	Sochi	6
	Teheran	6
	Toledo	6
	Trieste	6
	Varna	6
	Wageningen	6
	Würzburg	6
	Yangon	6
	Zadar	6
373	A Coruña	5
	Abidjan	5
	Alicante	5
	Anchorage, AK	5
	Bari	5
	Barranquilla	5

* Shared ranking from previous page

2015 Country & City rankings Worldwide ranking: number of meetings per city

RANK	CITY	# MEETINGS
373*	Braga	5
	Brighton, Sussex	5
	Budva	5
	Campinas,Sao Paulo	5
	Casablanca	5
	Charlotte, Nc	5
	Christchurch	5
	Coimbra	5
	Concepcion	5
	Cordoba	5
	Cusco	5
	Da Nang	5
	Dalian	5
	Davos	5
	Dead Sea	5
	Fort Collins, CO	5
	Freiburg (Im Breisgau)	5
	Funchal, Madeira	5
	Girona	5
	Gyeongju	5
	Halifax, NS	5
	Iasi	5
	Jinan, Shandong prov.	5
	Katowice	5
	Kita-Kyushu	5
	La Paz	5
	Liege	5
	Long Beach, Ca	5
	Loughborough	5
	Montego Bay	5
	Myconos	5
	Nancy	5
	Noordwijk	5
	Palermo	5
	Paphos	5
	Perugia	5
	Portimao, Algarve	5
	Portoroz	5
	Posadas	5
	Riyadh	5
	Rotorua	5

* Shared ranking from previous page

RANK	COUNTRY	# MEETINGS
373*	San Antonio, Tx	5
	San Juan	5
	San Miguel de Tucuman	5
	Sanya, Hainan Island	5
	Saskatoon, SK	5
	Savannah, GA	5
	Sibiu	5
	Skopje	5
	Stanford, Ca	5
	Tegucigalpa	5
	Umea	5
	Others	1.907
	Totals	12.114

* Shared ranking from previous page Please note that the total number of the city ranking is higher than the total of the country ranking because events sometimes take place in more than one city.

2015 Country & City rankings Europe ranking: number of meetings per country

RANK	COUNTRY	# MEETINGS
1	Germany	667
2	United Kingdom	582
3	Spain	572
4	France	522
5	Italy	504
6	Netherlands	333
7	Portugal	278
8	Austria	258
9	Belgium	216
9	Sweden	216
11	Turkey	211
12	Denmark	204
13	Switzerland	194
Switz	erland Convention & Incentive Bureau (SCIB)	www.MySwitzerland.com/meetings
14	Poland	193
15	Czech Republic	154
16	Greece	152
17	Norway	144
18	Finland	141
19	Ireland	125
20	Hungary	112
21	Croatia	96
22	Russia	83
23	Romania	77
24	Estonia	73
25	Slovenia	65
26	Serbia	64
27	Latvia	58
28	Luxembourg	38
29	Lithuania	34
30	Iceland	33
31	Bulgaria	32
32	Cyprus	30
33	Slovak Republic	26
34	Malta	23
35	Georgia	13
36	Bosnia-Hercegovina	12
37	Form.Yugosl.Rep.Macedonia	8
38	Montenegro	6
39	Ukraine	5
	Others	11
	Totals	6.565



29 november - 1 december 2016

Incentives, business travel & meetings expo

Connect with the ICCA top ranked global destinations all under one roof in Barcelona this November at ibtm world

ibtm world is the flagship event of the global ibtm events portfolio – recognised around the world for providing the stage on which meetings, events and incentives businesses can connect, perform and prosper.

To find out more about the ibtm events and to register to attend ibtm world visit www.ibtmevents.com



2015 Country & City rankings **Europe ranking**: number of meetings per city

RANK	CITY	
1	Berlin	
2	Paris	
Paris Convention Bureau		
3	Barcelona	
4	Vienna	
5	London	
	London & Partners	
	Madrid	
	Madrid Convention Bureau	
7	Istanbul	
8	Lisbon	
9	Copenhagen	
v	Ionderful Copenhagen Convention Bureau	
10		
10	Prague	
11	Amsterdam	
12	Brussels	
13	Rome	
14	Dublin	
15	Budapest	
16	Milan	
17	Stockholm	
	Visit Stockholm	
18	Athens	
	Athens Convention & Visitors Bureau	
19	Helsinki	
20	Edinburgh	
21	Oslo	
22	Munich	
	Warsaw	
24	Porto	
25	Zurich	
26	Cracow	
	Glasgow	
28	Belgrade	
	Riga	
30	Bucharest	
	Tallinn	
32	Geneva	
	Rotterdam	
	Rotterdam Partners - Convention Bureau	
34	Florence	

ibtm and the ibtm events symbol are trademarks of RELX Intellectual Properties SA, used under license. Hosted Buyer is a trademark of Reed Exhibitions Limited. Reed Travel Exhibitions is a registered trade mark of RELX Group plc.

MEETINGS
195
186
en.convention.parisinfo.com
180
178
171
conventionbureau.london/associations
171
www.esmadrid.com/mcb/
148
145
138
www.copenhagencvb.com/copenhagen-
convention-bureau
123
120
117
99
97
95
93
89
www.visitstockholm.com/meetingplanner
87
www.athenscvb.gr
71
67
63
62
 62
60
 58
54
54
52
 52
47
47
45
45
en.rotterdampartners.nl/conventions/
43

WELCOME TO ST. PETERSBURG **EXPOFORUM** CONVENTION **& EXHIBITION** CENTRE

EXHIBITIONS UP TO 50 000 SQ. M UP TO 10 000 PAX OVER 1 000 000 GROSS

ISISISISISISISISISISISI

CONCERTS UP TO 10 000 PAX UP TO 6 500 PAX UP TO 5 000 PAX

BANQUETS

CONVENTIONS

GUESTS SPORT EVENTS

OVER 100 EVENTS

EXPOFORUM

ST. PETERSBURG, RUSSIA • WWW.EXPOFORUM-CENTER.RU

2015 Country & City rankings **Europe ranking**: number of meetings per city

RANK	CITY	# MEETINGS
35	Ljubljana	41
	Ljubljana Tourism / Convention Bureau	www.meetinljubljana.com
	Zagreb	41
37	Hamburg	37
38	Nice	36
39	Lyon-St. Etienne	35
	Valencia	35
41	Gothenburg	33
42	Luxembourg	32
43	Manchester	31
	Reykjavik	31
	Vilnius	31
46	St. Petersburg	30
E	KPOFORUM Convention & Exhibition Centre	expoforum-center.ru/en
47	Gent	29
	Moscow	29
	Uppsala	29
50	Bordeaux	28
	Marseille-Aix	28
	The Hague	28
	Toulouse	28
54	Antalya	27
	Bergen	27
	Delft	27
	Dresden	27
	Sevilla	27
59	Graz	26
	Graz Convention Bureau / Graz Tourism	www.graztourismus.at/congress
	Montpellier	26
61	Dubrovnik	25
62	Oxford	24
63	Tartu	23
64	Torino	22
65	Antwerp	21
	Cambridge	21
	Liverpool	21
68	Basel	20
	Basel Tourism & Convention Bureau	www.basel.com/meeting
	Bilbao	20
	Bologna	20
	Gdansk	20

RANK	CITY	# MEETINGS
68*	Nantes	20
	Naples	20
74	Aarhus	19
	Cascais	19
	Frankfurt am Main	19
	Lausanne	19
	Sofia	19
	Venice	19
80	Leuven	18
	Lille	18
	Trondheim	18
	Wroclaw	18
84	Belfast	17
	Leipzig	17
	Limassol	17
	Malaga	17
	Malmö	17
	San Sebastian	17
	Utrecht	17
	Verona	17
92	Bratislava	16
	Cologne	16
	Strasbourg	16
	Tampere	16
	Thessaloniki	16
97	Brno	15
	Duesseldorf	15
	Maastricht	15
100	Aachen	14
	Groningen	14
	Hannover	14
	Turku	14
104	Bristol	13
	Heidelberg	13
	Izmir	13
	Odense	13
	Inspiring Denmark	www.inspiringdenmark.com
108	Eindhoven	12
	Espoo	12
	Grenoble	12

* Shared ranking from previous page

2015 Country & City rankings Europe ranking: number of meetings per city

RANK	CITY	# MEETINGS
108*	Innsbruck	12
	Karlsruhe	12
	Leiden	12
	Lund	12
	Messina	12
116	Bled	11
	Potsdam	11
	Poznan	11
	Tbilisi	11
	Trento	11
121	Aalborg	10
	Berne	10
	Bonn	10
	Cluj-Napoca	10
	Linz	10
	Design Center Linz	www.design-center.at
	Sheffield	10
	Split	10
	Valletta	10
	York	10
130	Ankara	9
	Birmingham	9
	Bolzano	9
	Brugge	9
	Genova	9
	Granada	9
	Munster	9
	Salzburg	9
	Tuebingen	9
139	Cardiff	8
	Helsingor	8
	Lecce	8
	Nottingham	8
	Oulu	8
	Pisa	8
	Santiago de Compostela	8
	Sarajevo	8
147	Aberdeen	7
	Aveiro	7
	Bochum	7

* Shared ranking from previous page

RANK	CITY	# MEETINGS
147*	Bremen	7
	Cagliari	7
	Catania, Sicily	7
	Darmstadt	7
	Galway	7
	Limerick	7
	Lugano,Ti	7
	Novi Sad	7
	Nuremberg	7
	Opatija	7
	Padova	7
	Portsmouth	7
	Rennes	7
	St. Julians	7
	Stavanger	7
	Stuttgart	7
	Tromso	7
167	Bamberg	6
	Cork	6
	Gijon	6
	Kiel	6
	Lake Como	6
	Leeds	6
	Lucerne	6
	Metz	6
	NewcastleGateshead	6
	Nijmegen	6
	Siena	6
	Sochi	6
	Toledo	6
	Trieste	6
	Varna	6
	Wageningen	6
	Würzburg	6
	Zadar	6
185	A Coruña	5
	Alicante	5
	Bari	5
	Braga	5

* Shared ranking from previous page

2015 Country & City rankings Europe ranking: number of meetings per city

RANK	CITY	# MEETINGS
185*	Brighton, Sussex	5
	Budva	5
	Coimbra	5
	Cordoba	5
	Davos	5
	Freiburg (Im Breisgau)	5
	Funchal, Madeira	5
	Girona	5
	Iasi	5
	Katowice	5
	Liege	5
	Loughborough	5
	Myconos	5
	Nancy	5
	Noordwijk	5
	Palermo	5
	Paphos	5
	Perugia	5
	Portimao, Algarve	5
	Portoroz	5

* Shared ranking from previous page

Please note that the total number of the city ranking is higher than the total of the country ranking because events sometimes take place in more than one city.

2015 Country & City rankings Asia Pacific & Middle East rankings: number of meetings per country

RANK	COUNTRY	# MEETINGS
1	Japan	355
2	China-P.R.	333
3	Republic of Korea	267
4	Australia	247
5	Singapore	156
6	Thailand	151
7	India	132
8	Chinese Taipei	124
9	Malaysia	113
10	Hong Kong, China-P.R.	112
11	United Arab Emirates	101
12	Indonesia	78
13	Philippines	57
14	New Zealand	50
15	Israel	40
16	Vietnam	36
17	Macao, China-P.R.	28
18	Qatar	19
19	Sri Lanka	18
20	Jordan	13
21	Iran	10
	Nepal	10
23	Azerbaijan	9
	Cambodia	9
	Kazakhstan	9
26	Myanmar	8
	Saudi Arabia	8
28	Armenia	7
	Oman	7
30	Bangladesh	6
	Others	33
	Totals	2.546

2015 Country & City rankings Asia Pacific & Middle East rankings: number of meetings per city

RANK	СІТҮ	# MEETINGS
1	Singapore	156
2	Seoul	117
3	Hong Kong	112
4	Bangkok	103
5	Beijing	95
6	Таіреі	90
7	Sydney, NSW	86
8	Tokyo	80
9	Kuala Lumpur	73
10	Dubai	56
11	Shanghai	55
12	Melbourne, VIC	54
13	Kyoto	45
14	Manila	41
	New Delhi	41
16	Bali	40
17	Abu Dhabi	35
18	Busan	34
	Jeju	34
20	Fukuoka	30
21	Auckland	28
	Brisbane, QLD	28
	Масао	28
24	Hangzhou	27
25	Osaka	23
26	Yokohama	22
27	Daejeon	21
	Jerusalem	21
29	Doha	19
30	Hanoi	18
	Sapporo	18

2015 Country & City rankings Asia Pacific & Middle East rankings: number of meetings per city

RANK	CITY	# MEETINGS
32	Daegu	17
	Perth, WA	17
34	Chiang Mai	16
	Guangzhou	16
	Jakarta	16
	Nanjing	16
38	Gwangju	15
39	Colombo	14
	Mumbai	14
	Nagoya	14
42	Bangalore	13
	Cairns, QLD	13
	Chengdu	13
	Kobe	13
	Okinawa	13
	Tel Aviv	13
48	Canberra, ACT	12
	Gold Coast, Qld.	12
	Hyderabad	12
	Kaohsiung	12
	Penang Island	12
53	Xi'an (Sian)	11
54	Ho Chi Minh City	10
	Kuching	10
	Pattaya	10
	Shenzhen	10
58	Adelaide, SA	9
	Cebu City	9
	Kathmandu	9
	Sendai	9
	Tsukuba	9
	Wuhan	9
64	Baku	8

2015 Country & City rankings Asia Pacific & Middle East rankings: number of meetings per city

RANK	CITY	# MEETINGS
64	Goa	8
	Nara	8
	Xiamen, Fj	8
	Yogyakarta	8
69	Al Ain	7
	Chiba	7
	Hsinchu	7
	Muscat	7
	Suzhou	7
	Tainan	7
	Yerevan	7
76	Almaty	6
	Amman	6
	Chennai	6
	Dhaka	6
	Kanazawa	6
	Kota Kinabalu, Sabah	6
	Kunming, YN	6
	Teheran	6
	Yangon	6
85	Christchurch	5
	Da Nang	5
	Dalian	5
	Dead Sea	5
	Gyeongju	5
	Jinan, Shandong prov.	5
	Kita-Kyushu	5
	Riyadh	5
	Rotorua	5
	Sanya, Hainan Island	5
	Others	332
	Totals	2.553

Please note that the total number of the city ranking is higher than the total of the country ranking because events sometimes take place in more than one city.

2015 Country & City rankings Latin— & North America ranking: number of meetings per country

RANK	COUNTRY	# MEETINGS
1	U.S.A.	925
2	Canada	308
3	Brazil	292
4	Mexico	184
5	Argentina	181
6	Colombia	138
7	Chile	118
8	Peru	105
9	Uruguay	56
10	Ecuador	44
11	Dominican Republic	36
12	Panama	35
13	Costa Rica	28
	Guatemala	28
	Paraguay	28
16	Puerto Rico	20
17	Bolivia	17
18	Cuba	16
19	El Salvador	11
20	Jamaica	6
	Nicaragua	6
22	Bahamas	5
	Honduras	5
	Venezuela	5
	Others	30
	Totals	2.627

paper.iccaworld.com



@ICCAWorld #ICCAWorld

linkedin.com/company/icca

Not enough time to stay up to date on international meetings industry news?

Visit paper.iccaworld.com and read up on the most important international association meetings news, hand-picked for you each week by ICCA. Subscribe NOW to receive weekly updates by email.

acebook.com/iccaworld



MOON PALACE® JAMAICA GRANDE

2015 Country & City rankings Latin— & North America ranking: number of meetings per city

RANK	CITY	# MEETINGS
1	Buenos Aires	82
<u> </u>	Lima	82
	Lima Visitors and Convention Bureau	www.limaconvention.com
3	Sao Paulo	78
	Vancouver, BC	78
5	Montreal, QC	76
6	Santiago de Chile	68
7	Rio de Janeiro	65
8	Mexico City	63
	Washington, DC	63
10	Toronto, ON	60
11	New York City, NY	57
12	Boston, MA	55
	Massachusetts Conv. Center Authority /Boston Convention & Exhibition Center	www.SignatureBoston.com
13	Bogota	45
14	Chicago, IL	42
	Montevideo	42
16	Cartagena	36
	Medellin	36
18	Cancun, Qr.	35
	Palace Resorts	www.palacedifference.com
19	Panama City	34
20	Quito	30
	San Francisco, Ca	30
22	San Diego, Ca	29
23	Miami, FL	26
24	Asuncion	25
25	Atlanta, GA	24
	San Jose	24
	Seattle, Wa	24
28	Portland, Or	21
	Punta Cana	21
30	Cordoba	18
	Los Angeles, CA	18
	San Juan	18
33	New Orleans, LA	17
	Ottawa, ON	17
35	Guadalajara	16

ONE MEETING IN PARADISE COMING RIGHT UP



MEET US AT MOON PALACE JAMAICA GRANDE IN OCHO RIOS OR MOON PALACE GOLF & SPA RESORT IN CANCUN.

Keeping your clients happy is one thing. But blowing their minds, that's something else altogether. With two all-inclusive resorts to choose from: one in Cancun, featuring over 300,000 sq ft of meeting space, and a second in Jamaica featuring 21,000 sq ft of meeting space, no event is too big. Or too small for that matter. 1.888.731.7625 PalaceDifference com



2015 Country & City rankings Latin— & North America ranking: number of meetings per city

RANK	CITY	# MEETINGS
35*	Las Vegas, NV	16
	Québec City, QC	16
38	Guatemala City	15
	Mendoza	15
	Philadelphia, Pa	15
41	Havana	14
	Porto Alegre,Rs	14
43	Antigua	13
	Santo Domingo	13
	Vina del Mar	13
46	Denver, CO	12
	Honolulu, HI	12
48	Brasilia, DF	11
	San Salvador	11
50	Arequipa	10
	Austin, TX	10
	Banff, AB	10
	Belo Horizonte	10
	Boulder, CO	10
	Florianopolis,Sc	10
	Pittsburgh, Pa	10
	Recife, Pe	10
	Valparaiso	10
59	Houston, TX	9
	La Plata	9
	Merida	9
	Punta del Este	9
	Salta	9
	Salvador (Bahia)	9
65	Ann Arbor, MI	8
	Baltimore, MD	8
	Mar del Plata	8
	Minneapolis, MN	8
	Monterrey	8
	Orlando, Fl	8
	Phoenix, Az	8

* Shared ranking from previous page

2015 Country & City rankings Latin— & North America ranking: number of meetings per city

RANK	CITY	# MEETINGS
65*	Puerto Iguazu	8
73	Cali	7
	Curitiba,Pr	7
	Dallas, Tx	7
	Puebla	7
	Rosario	7
	Santa Cruz	7
	St. Louis, Mo	7
80	Berkeley, CA	6
	Cincinnati, Oh	6
	Fort Worth,Tx	6
	Guayaquil	6
	Madison, Wi	6
	Managua	6
	Nashville, Tn	6
	Puerto Vallarta,Jl	6
	Puerto Varas	6
89	Anchorage, AK	5
	Barranquilla	5
	Campinas,Sao Paulo	5
	Charlotte, Nc	5
	Concepcion	5
	Cusco	5
	Fort Collins, CO	5
	Halifax, NS	5
	La Paz	5
	Long Beach, Ca	5
	Montego Bay	5
	Posadas	5
	San Antonio, Tx	5
	San Juan	5
	San Miguel de Tucuman	5
	Saskatoon, SK	5
	Savannah, GA	5
	Stanford, Ca	5
	Tegucigalpa	5
	Others	588
	Totals	2.639

* Shared ranking from previous page

Please note that the total number of the city ranking is higher than the total of the country ranking because events sometimes take place in more than one city.

2015 Country & City rankings Africa ranking: number of meetings per country

RANK	COUNTRY	# MEETINGS
1	South Africa	108
2	Morocco	36
3	Egypt	22
4	Kenya	19
5	Tunisia	17
6	Tanzania	16
7	Ghana	13
	Rwanda	13
9	Ethiopia	12
10	Nigeria	9
11	Mozambique	8
12	Zimbabwe	7
13	Mauritius	6
	Senegal	6
15	Benin	5
	Ivory Coast	5
	Others	36
	Totals	338

2015 Country & City rankings Africa ranking: number of meetings per city

RANK	СІТҮ	# MEETINGS
1	Cape Town	48
2	Johannesburg	17
	Marrakech	17
	Nairobi	17
5	Cairo	13
	Durban	13
	Kigali	13
8	Accra	10
	Addis Ababa	10
	United Nations Economic Commission for Africa - (UNECA)	www.uneca.org/ecacc
10	Tshwane, Pretoria	9
11	Dar-Es-Salaam	8
	Maputo	8
	Rabat	8
	Tunis	8
15	Dakar	6
	Hammamet	6
17	Abidjan	5
	Casablanca	5
	Others	118
	Totals	339

Please note that the total number of the city ranking is higher than the total of the country ranking because events sometimes take place in more than one city.





ICCA Head Office

Alpha Tower De Entree 57 1101 BH Amsterdam The Netherlands

Phone +31 20 398 1919 Fax +31 20 699 0781 Email icca@iccaworld.org Website www.iccaworld.org

Direct phone numbers: Events +31 20 398 1910 Marketing & Sales +31 20 398 1916 Membership +31 20 398 1904 ICCA Asia Pacific Regional Office Global Research Centre

Petaling Jaya, Selangor, Malaysia

Phone +60 3 7955 3343 Email asiapacific@ iccaworld.org ICCA Latin American Regional Office

Montevideo Uruguay

Phone +598 2 901 1807 Email latino@ iccaworld.org ICCA North American Regional Office

Greater New York Metro Area U.S.A.

Phone +1 732 851 6603 Email n.america@ iccaworld.org ICCA African Regional Office

Somerset West, South Africa

Phone +27 84 056 5544 Email africa@iccaworld.org ICCA Middle East Regional Office

Dubai United Arab Emirates

Phone +97 156 577 8535 Email middle.east@ iccaworld.org